

Henri Videau

Calor2010 Beijing

or

Is n't calorimetry just a *pis-aller*?

Henri Videau LLR École polytechnique IN2P3/CNRS



Introduction

With PFA in the back of your mind

The development of calorimetry for the linear collider has led to a dramatic increase of granularity, a factor 1000, ~30 longitudinal, ~30 transverse.

What accelerator/physics conditions what technological evolution have enabled this?

What is it for?

Is there any future pursuing this way? going to higher energies

Trying to figure out what does really provide granularity,

we can examine the role it plays in electromagnetic calorimetry, then what can be expected on hadron calorimetry from the point of view of energy accuracy,

sensitivity to calibration,

leakage.



Conditions

Small grains implies embedding the front-end electronics in the detector

large integration in the front-end, self-triggering, digital storage.

huge multiplexing

Also for keeping the cost

An accelerator with a reduced uptime may allow power pulsing, hence reducing consumption and heat generation in a 3.5 T field!.

Ensure quality of almost spatial level.



The purpose:

Looking for photons: measuring their energy, position, angle, number Once identified in jets, separated from other photons, from hadronic particles

Looking for electrons, identifying them, measuring them

A clear goal:

Making the pattern of photons as distinguishable as possible

Electromagnetic shower rather well characterised, up to fluctuations tails and halo. Cleaning the shower to its core while keeping resolution? cluster, threshold

Importance of transverse and longitudinal granularity



Electromagnetic calorimetry

Sampling calorimetry

For isolated photons the energy resolution is linked to sampling ≠ longitudinal read-out grain

> the position and angle precisions are dictated by the energy resolution more than grain provided the cell size < Moliere radius

But in jets they have first to be found, distinguished from near by hadrons and other photons

Then the measurement of the energy is done after finding the photon.

Separating from charged hadrons, (double counting in PFA) from other photons

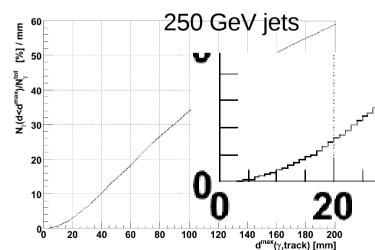
Separating two photons, why?

Find $\pi 0$??

Valuable to sign the tau decays but up to what energy?

mixtures of photons can be misinterpreted as neutral hadrons or charged left over

Henri Videau Calor2010 Beijing



(a) Average fraction of the photons per event having a distance smaller than a given maximal distance d^{max} . M. Reinhardt

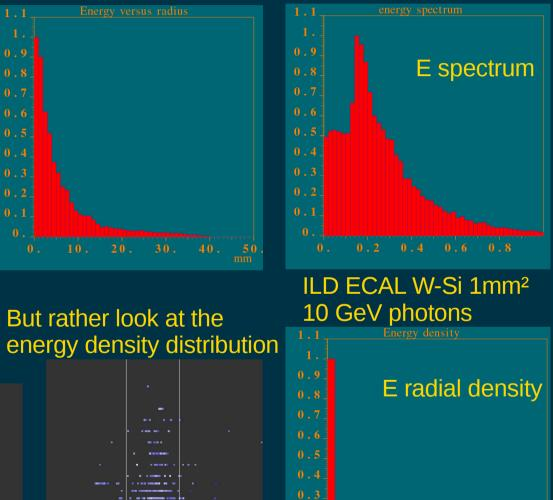
Probability \approx surface, hence parabola

The radiator medium The detecting medium The sampling The transverse grain size

Marginal gain expected on M. radius: Better material than W?? Play on detecting medium? Thinner detecting system?


For a factor 1.5?

The shape of photons is well defined, The lateral distribution described by Moliere radius



Play with the grain size And correlatively threshold

Henri Videau



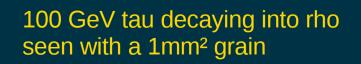
Calor2010 Beijing

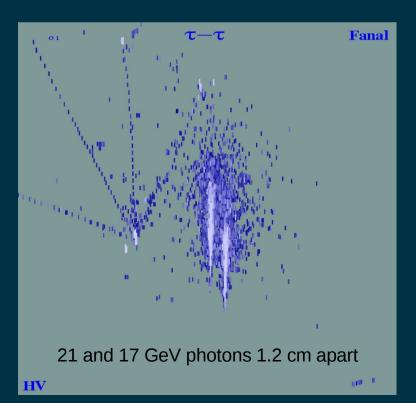


The core of photon shower is few (2-3) mm (ILD ECAL).

what is the probability that in a given domain of few mm² at a given distance of the main photon there be a significant fluctuation?

Have a cell size adapted to the core Play with the threshold.

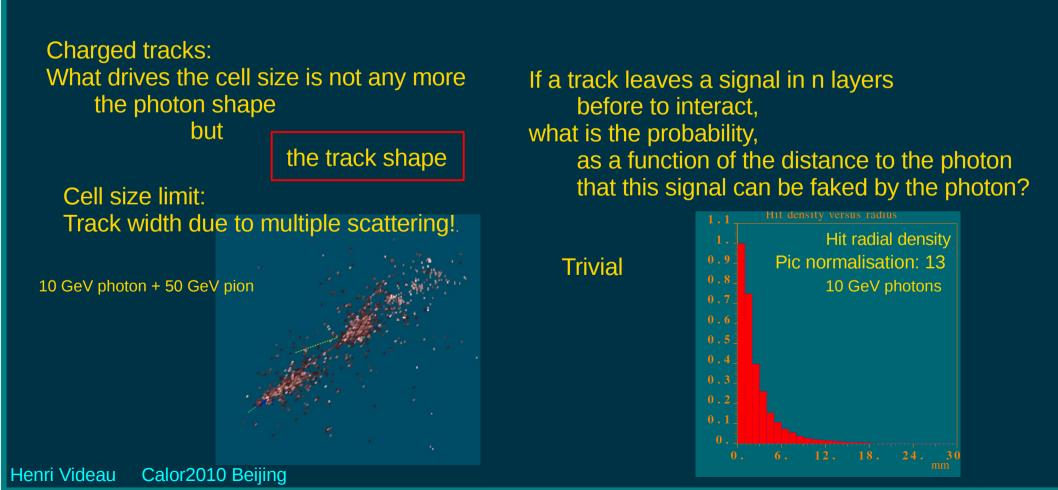






The problem is to disentangle the photon from the track and its shower. This to avoid losing the photon or doubly counting part of the hadron energy

the hadron interacts deep enough: recognise the track
it interacts close, sign that the photon blob can not point to the interaction
it interacts before the Ecal





Additional or miscellaneous

Caveat: interplay between cell size and dynamics

Position, $(1mm/\sqrt{E} \text{ in ILD})$

But if you can identify the start of the shower, (longitudinal grain) you could try to profit from observing the conversion point (preshower) If the transverse grain is good enough: But 10 GeV photon position : 300µm !!!

1mm² pads ?

Counting cells provides an energy estimate, helps at low energy What is the optimal cell size for "counting" the energy? Doesn't it depend on energy?

> toward MAPS? Counting is meant to kill the Landau tail, not get smaller than delta rays if staying digital.



Hadronic calorimetry

In jets

How to disentangle neutral hadrons from the majority of charged hadrons showers?

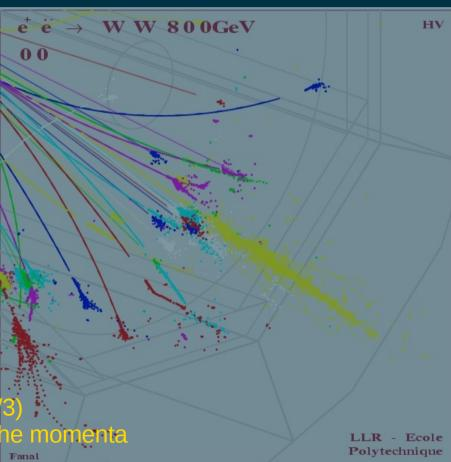
Measure them at best,

Resolution Calibration Leakage

Once you go clearly below the shower size (10cm) the only relevant size is the track size.

The idea: looking at tracks inside the calorimeter

Improve resolution by weighting (proven in AHCAL) Improve calibration by picking tracks (efficiency) Reduce the sensitivity to efficiency and multiplicity Improve separation by following the charged links (2/3) Improve the leakage (and resolution) by measuring the momenta

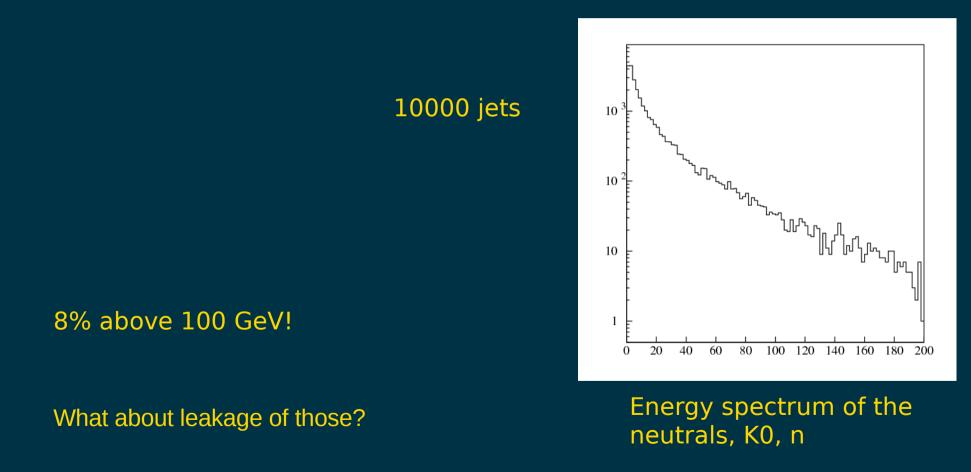




The landscape

Knowing the neutrals produced at high energy (1 TeV CM)

500 GeV jets of any kind but tops, produced through a Z without radiative return



Henri Videau Calor2010 Beijing By courtesy of JC.Brient



Elements of a solution?

To reach a sail through of 0.1% needs 7 interaction lengths (including 1 from ECAL) essentially independently of energy

In an interaction in the calorimeter few particles fly away, mostly charged ones

The probability of a second level neutral escaping 7λ is about 0.8% Then globally the energy lost by leakage is little if no other source.

If a charged track escapes, we know it, we may measure it!

We are in a strong field, high energy tracks do not scatter that much.

Why not use your fine grain calorimeter as a tracking calorimeter?

This was already done in Aleph with the return field for μ identification

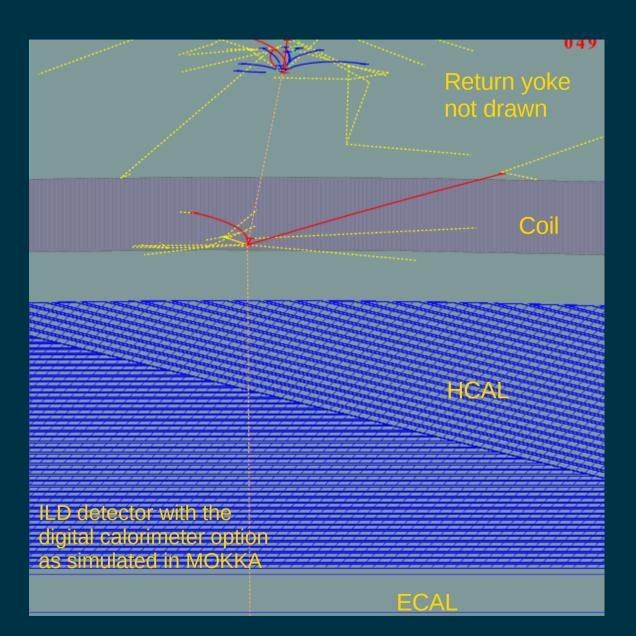
This is also a way to calibrate in situ

Have a look at 20 GeV K:

 K^{0}_{L} sailing through 1/1000

Not much to do except deeper calorimeter

or sign by tail catcher



Beware: affinity in x >> in y


IR

Test corpus: 1000 K⁰₁ 20 GeV

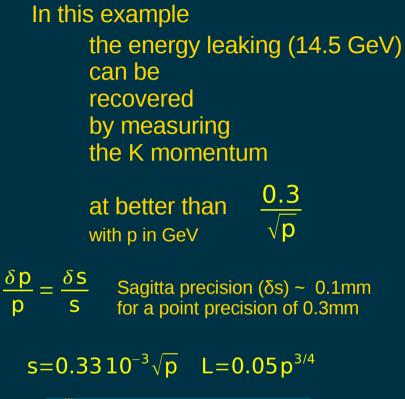
Those leaking more than 500 MeV excluding neutrinos make 6.6%

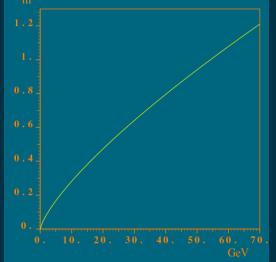
The fraction of energy lost should not be too dependent on energy

Third level neutral almost escapes



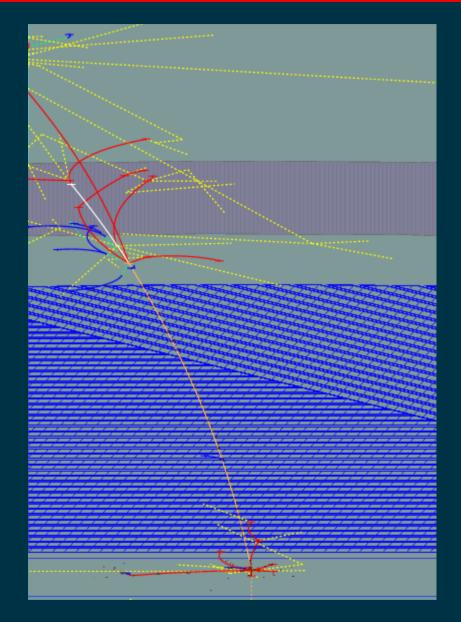
Measuring the charged particles momenta





Calor2010 Beijing

Henri Videau



Care about internal alignment!



Tracks leaving the HCAL can be measured, relieving their leakage

Tracks long enough and generating an interaction in the calorimeter can be measured and this improves the calorimeter resolution

In our corpus 4% saved by fitting tracks leaving:

2.6% of the $K^0_{\ }$ have a leakage larger than 2.5%

Note: this needs a more careful treatment the method used here was, say, heuristic, It involves a huge effort on analysis. A fine grain calorimeter provides the opportunity to disentangle finely the different components of the jets and of the showers (resolution).

This provides a way to monitor the detector in situ, to palliate inefficiencies.

Placed in a high field it may provide an adequate measurement of the momenta for charged particles.

This may help reduce the leakage mostly in the barrel.

The ILD calorimetry brings an adequate response in the energy domain currently under investigation

Going to millimetre size may permit to improve and to keep the resolution and the leakage at higher energies

Why not go for a real tracking calorimeter !



Warning

Do not ask me about the technologies even though it looks feasible for DHCAL nor about the software effort!

Just to try to see if this can be a meaningful challenge